COLLEGE OF VETERINARY & ANIMAL SCIENCES

SARDAR VALLABHBHAI PATEL UNIVERSITY OF AGRICULTURE & TECHNOLOGY, MEERUT-250110





1.4 FEEDBACK SYSTEM

1.4.1 STRUCTURED FEEDBACK FOR CURRICULUM DESIGN & REVIEW OF SYLLABUS

ANALYSIS REPORT- STUDENT

(2018-2019)

[1]







S.V.P.U. of Agriculture & Technology, Meerut

CURRICULUM FEEDBACK-STUDENTS

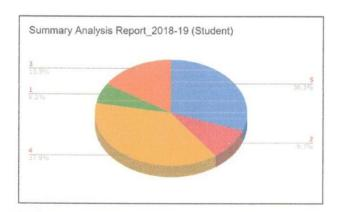
2018-19

SUMMARY REPORT OF ANALYSIS

Student feedback were obtained from students of UG & PG students from College of Veterinary & Animal Sciences, SVPUAT, Meerut on the prescribed feedback Performa. Feedback were recoded from 36 students on 14 parameters on five-point scale i.e. Excellent (5), Very good (4), Good (3), Average (2) and Poor (1). The responses are as follows:

Parameter	Percentage (%)
Excellent	30.3
V. Good	37.9
Good	15.9
Average	9.7
Poor	6.2

Almost 68.2% students are highly satisfied with the depth of the syllabus which covered all aspects of curriculum including communication skills, learning skills (in terms of Practical, Communication, Team work, Leadership, Research) as excellent. 91.7% students revealed that the present course curriculum is helpful for preparing for the higher studies as well as also very useful for the employability purpose. Overall academic response was found to be 84.1%. The feedback from the students revels that quality of the course content, curriculum design & development, course coverage, knowledge, skill, sincerity & commitment level of teacher, learning out comes, student teacher relationship, student support system, interactive classroom & fairness in the examination are very well appreciated by the students.



Registral
S.V.P. Uni. of Agri. & Tech.
Meerut-250110 (U.P.)

College of Agriculture

Dean Veterinary & Animal Science

4]

Registrar S.V.P. Uni. of Agri. & Tech. Meerut-250110 (U.P.)

[2]

S.V.P.U. of Agriculture & Technology, Meerut

CURRICULUM FEEDBACK-STUDENTS

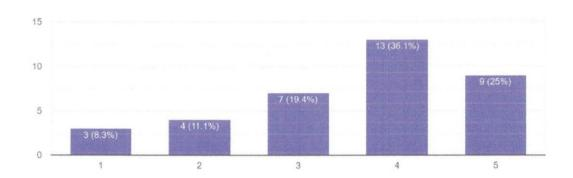
ANALYSIS REPORT

ACADEMIC SESSION:

2018-19

Q.1. Does the curriculum provide more flexibility and diversity among the offered courses across the programme?

Options	Number of Responses
Excellent	09
Very Good	13
Good	07
Average	04
Poor	03
Total	36

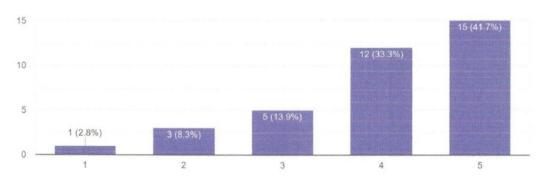


Registrat S.V.P. Uni. of Agri. & Tech. Meerut-250110 (U.P.) Dean Veterinary & Animal Science

College of Agriculture

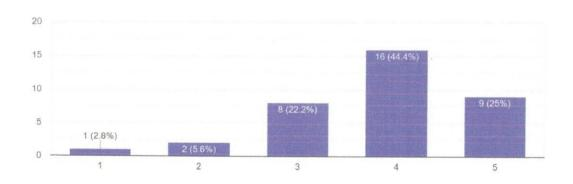
Q.2. The depth of the course content is adequate in relation to the expected course outcomes (Cos).

Options	Number of Responses
Excellent	15
Very Good	12
Good	05
Average	03
Poor	01
Total	36



Q.3. To what extent the present course curriculum is helpful in going for higher studies / self-employment.

Options	Number of Responses
Excellent	09
Very Good	16
Good	08
Average	02
Poor	01
Total	36



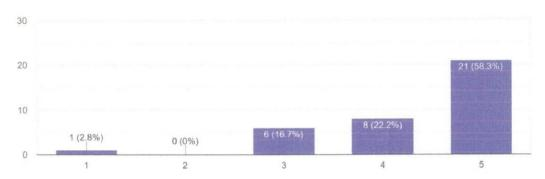
P.J. Rogferdt S.W.P. Un. 21 Agri. & Tech. Nicerus-250110 (U.P.)

Descriptions of Agriculture

Dom Dom Veteriusty & Author Science

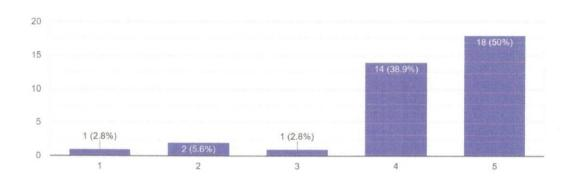
Q.4. Teachers Punctuality and regularity in taking Classes?

Options	Number of Responses
Excellent	21
Very Good	08
Good	06
Average	0
Poor	01
Total	36



Q.5. The teacher possesses deep knowledge of the subject taught and able to communicate properly.

Options	Number of Responses
Excellent	18
Very Good	14
Good	01
Average	02
Poor	01
Total	36



New Street

N. V.P. Uni. of Agri. & Tech.
Meerul-250110 (U.P.)

Dean Description & Antonial Science

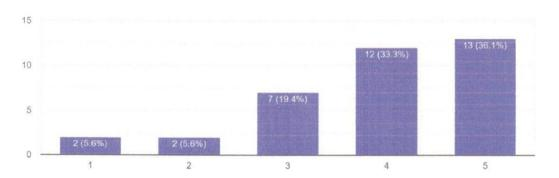
P

Registrar S.V.P. Uni. of Agri. & Tech. Meerut-250110 (U.P.)

College of Agriculture

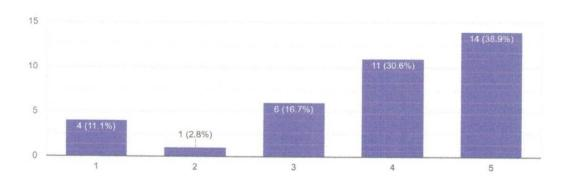
Q.6. The syllabus was completely covered by the teacher in the class?

Options	Number of Responses
Excellent	13
Very Good	12
Good	07
Average	02
Poor	02
Total	36



Q.7. The lectures are properly organized for unit/section in syllabus?

Options	Number of Responses
Excellent	14
Very Good	11
Good	06
Average	01
Poor	04
Total	36





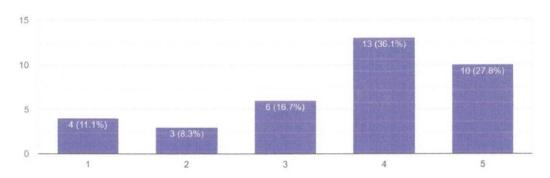
Doan Doan Verennay & Animal Science





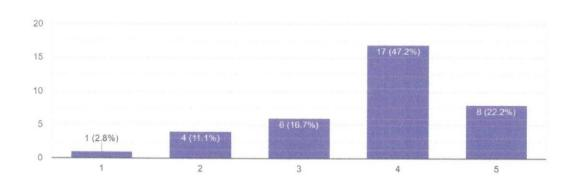
Q.8. Teacher use ICT tools or modern teaching aids gazettes such as LCD projectors, online teaching platforms, web resources etc.?

Options	Number of Responses
Excellent	10
Very Good	13
Good	06
Average	03
Poor	04
Total	36



Q.9. The teacher illustrates the concept through examples and applications.

Options	Number of Responses
Excellent	08
Very Good	17
Good	06
Average	04
Poor	01
Total	36



S.V.P. Uni. of Agri. & Tech. Meerul-250110 (U.P.)

College of Agriculture

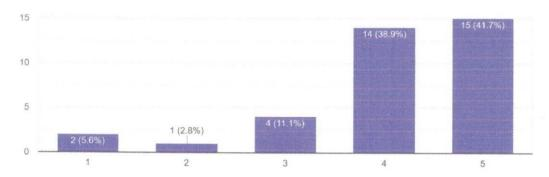
Dean Dean Science

Registrar S.V.P. Uni. of Agri. & Tech. Meerut-250110 (U.P.)

[7]

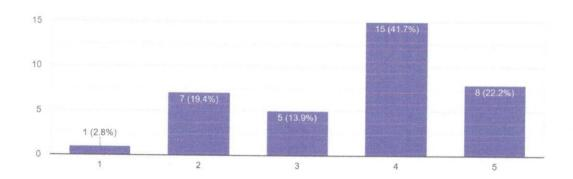
Q.10. Students were encouraged to ask question, to make lectures interactive and lively?

Options	Number of Responses
Excellent	15
Very Good	14
Good	04
Average	01
Poor	02
Total	36



Q.11. The laboratory experiments enhanced my understanding of the concepts and enabled me to relate theory to practice (Experimental learning).

Options	Number of Responses
Excellent	08
Very Good	15
Good	05
Average	07
Poor	01
Total	36



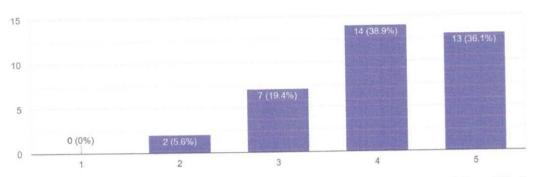
Regularia S.V.P.Um. of Agri. & Tech. Meenut-250110 (U.P.)

College of Agriculture

Dean Dean Veteriary & Animal Science

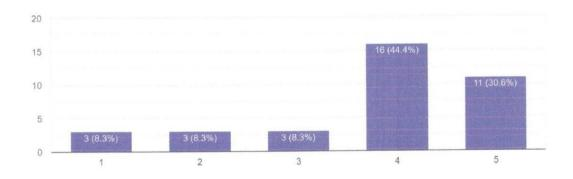
Q.12. Fairness of the internal evaluation process by the teachers.

Options	Number of Responses
Excellent	13
Very Good	14
Good	07
Average	02
Poor	0
Total	36



Q.13. The institute take active interest in promoting internship /filed visits/Educational tour opportunities for the students.

Options	Number of Responses
Excellent	11
Very Good	16
Good	03
	03
Average Poor	03
Total	36





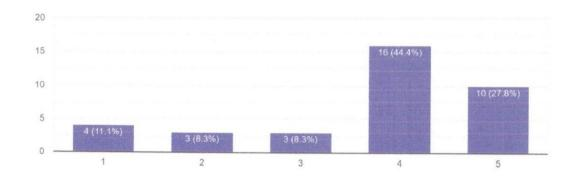
Dog OS 23

Registrar S.V.P. Uni. of Agri. & Tech. Meerut-250110 (U.P.)

[9]

Q.14. Teacher is able to identify your weakness and help you to overcome them

Options	Number of Responses
Excellent	10
Very Good	16
Good	03
Average	03
Poor	04
Total	36



S.V.P. Unit of Agri. & Tech. Meenit-250110 (U.P.)

Dean Veterinary & Animal Science

Dean College of Agriculture

S.V.P.U. of Agriculture & Technology, Meerut

CURRICULUM FEEDBACK- STUDENTS

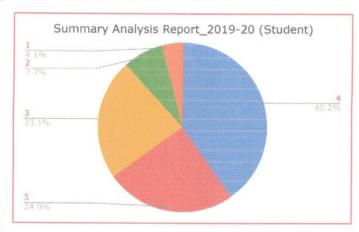
2019-20

SUMMARY REPORT OF ANALYSIS

Student feedback were obtained from students of UG & PG students from College of Veterinary & Animal Sciences, SVPUAT, Meerut on the prescribed feedback Performa. Feedback were recoded from 89 students on 14 parameters on five-point scale i.e. Excellent (5), Very good (4), Good (3), Average (2) and Poor (1). The responses are as follows:

Parameter	Percentage (%)
Excellent	24.5
V. Good	40.2
Good	23.1
Average	7.7
Poor	4.1

Almost 64.7% students are highly satisfied with the depth of the syllabus which covered all aspects of curriculum including communication skills, learning skills (in terms of Practical, Communication, Team work, Leadership, Research) as excellent. 82.1% students revealed the punctuality and regularity of the teachers in the classes. It reflects the seriousness of the teachers to their respective courses. Subject to the condition of Corona-19 and government regulation all the teaching staff took their classes via online mode by using Zoom, Google meets etc. 100% of response from the students reflects the use of smart classes and ICT technology by the teachers, which making more interactive lectures by the audio-visual aids. 89.9% students revealed that the present course curriculum is helpful for preparing for the higher studies as well as also very useful for the employability purpose. Overall academic response was found to be 87.8%.



Agri. & Tech. Meerut-250110 (U.P.)

S.V.P. Uni. of

Registrar S.V.P. Uni. of Agri. & Tech. Meerut-250110 (U.P.)

A STATE OF College of Agriculture

S.V.P.U. of Agriculture & Technology, Meerut

CURRICULUM FEEDBACK- STUDENTS

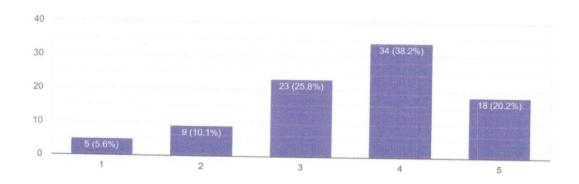
ANALYSIS REPORT

ACADEMIC SESSION:

2019-20

Q.1. Does the curriculum provide more flexibility and diversity among the offered courses across the programme?

Options	Number of Responses
Excellent	18
Very Good	34
Good	23
Average	09
Poor	05
Total	89



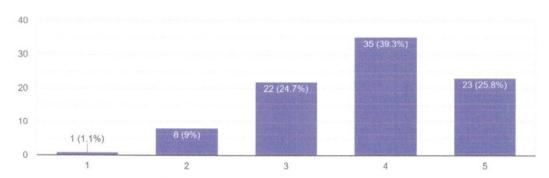
Registrat S.V.P. Uni. of Agri. & Tech. Meerut-250110 (U.P.)

Registrar S.V.P. Uni. of Agri. & Tech.

Meerut-250110 (01 a

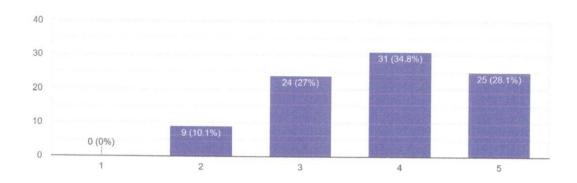
Q.2. The depth of the course content is adequate in relation to the expected course outcomes (Cos).

Options	Number of Responses
Excellent	23
Very Good	35
Good	22
Average	08
Poor	01
Total	89



Q.3. To what extent the present course curriculum is helpful in going for higher studies / self-employment.

Options	Number of Responses
Excellent	25
Very Good	31
Good	24
Average	09
Poor	0
Total	89



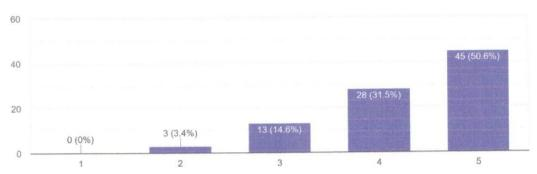
Registrat S.V.P. Uni. of Agri. & Tech. Meerut-250110 (U.P.)

Registrar S.V.P. Uni. of Agri. & Tech. Meerut-250110 (U.P.)

Desm Desm

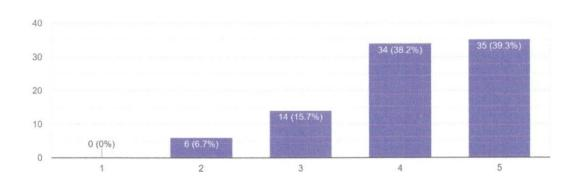
Q.4. Teachers Punctuality and regularity in taking Classes?

Options	Number of Responses
Excellent	45
Very Good	28
Good	13
Average	03
Poor	0
Total	89



Q.5. The teacher possesses deep knowledge of the subject taught and able to communicate properly.

Options	Number of Responses
Excellent	35
Very Good	34
Good	14
Average	06
Poor	0
Total	89



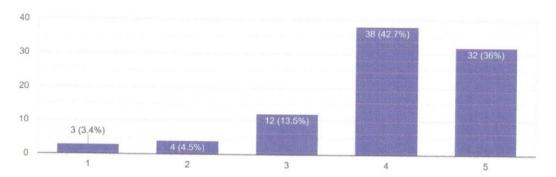
Registrat
S.V.P. Uni. of Agri. & Tech.
Meerut-250110 (U.P.)

Registrar S.V.P. Uni. of Agri. & Tech. Meerut-250110 (U.P.)

W.

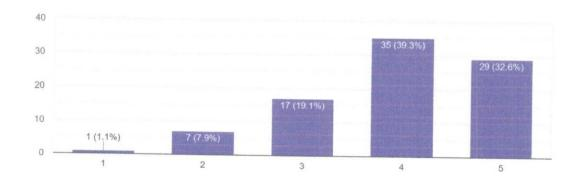
Q.6. The syllabus was completely covered by the teacher in the class?

Options	Number of Responses
Excellent	32
Very Good	38
Good	12
Average	04
Poor	03
Total	89



Q.7. The lectures are properly organized for unit/section in syllabus?

Options	Number of Responses
Excellent	29
Very Good	35
Good	17
Average	07
Poor	01
Total	89

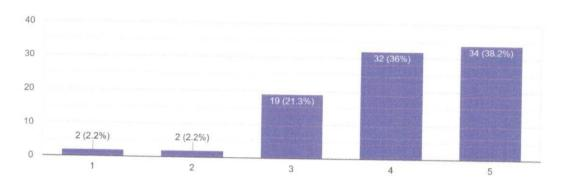


Registral S.V.P. Uni. of Agri. & Tech. Meerut-250110 (U.P.)



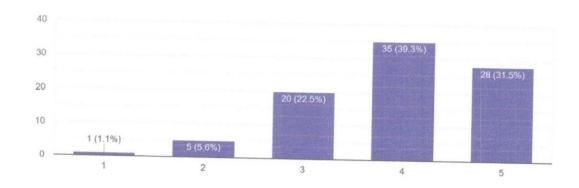
Q.8. Teacher use ICT tools or modern teaching aids gazettes such as LCD projectors, online teaching platforms, web resources etc.?

Options	Number of Responses
Excellent	34
Very Good	32
Good	19
Average	02
Poor	02
Total	89



Q.9. The teacher illustrates the concept through examples and applications.

Options	Number of Responses
Excellent	28
Very Good	35
Good	20
Average	05
Poor	01
Total	89

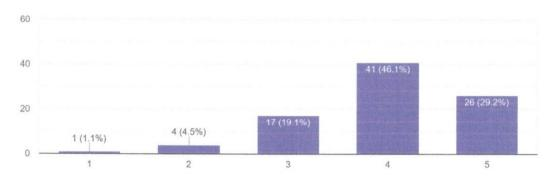


Registrat S.V.P. Uni. of Agri. & Tech. Meerut-250110 (U.P.)



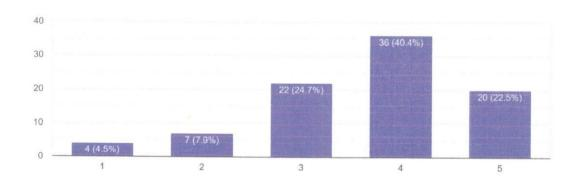
Q.10. Students were encouraged to ask question, to make lectures interactive and lively?

Options	Number of Responses
Excellent	26
Very Good	41
Good	17
Average	04
Poor	01
Total	89



Q.11. The laboratory experiments enhanced my understanding of the concepts and enabled me to relate theory to practice (Experimental learning).

Options	Number of Responses
Excellent	20
Very Good	36
Good	22
Average	07
Poor	04
Total	89

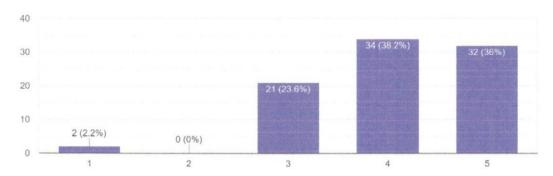


Registrat
Registrat
Registrat
Meerut-250110 (U.P.)

College of Agriculture

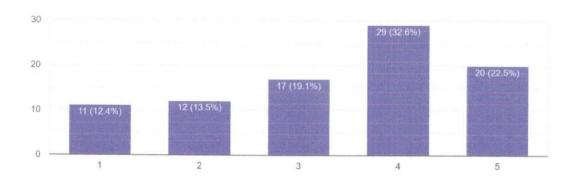
Q.12. Fairness of the internal evaluation process by the teachers.

Options	Number of Responses
Excellent	32
Very Good	34
Good	21
Average	0
Poor	02
Total	89



Q.13. The institute take active interest in promoting internship /filed visits/Educational tour opportunities for the students.

Options	Number of Responses
Excellent	20
Very Good	29
Good	17
Average	12
Poor	11
Total	89

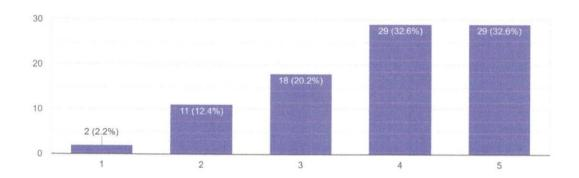






Q.14. Teacher is able to identify your weakness and help you to overcome them

Options	Number of Responses
Excellent	29
Very Good	29
Good	18
Average	11
Poor	02
Total	89



S.V.P. Uni. of Agri. & Tech. Meerut-250110 (U.P.)

College of Agriculture

S.V.P.U. of Agriculture & Technology, Meerut

CURRICULUM FEEDBACK-STUDENTS

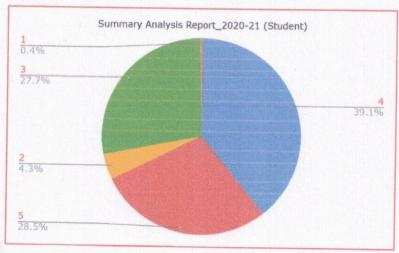
2020-21

SUMMARY REPORT OF ANALYSIS

Student feedback were obtained from students of UG & PG students from College of Veterinary & Animal Sciences, SVPUAT, Meerut on the prescribed feedback Performa. Feedback were recoded from 141 students on 14 parameters on five-point scale i.e. Excellent (5), Very good (4), Good (3), Average (2) and Poor (1). The responses are as follows:

Parameter	Percentage (%)
Excellent	28.5
V. Good	39.1
Good	27.7
Average	4.3
Poor	0.4

Almost 95.3% students are highly satisfied with the depth of the syllabus which covered all aspects of curriculum including communication skills, learning skills (in terms of Practical, Communication, Team work, Leadership, Research) as excellent. Subject to the condition of Corona-19 and government regulation all the teaching staff took their classes via online mode by using Zoom, Google meets etc. 100% of response from the students reflects the use of smart classes and ICT technology by the teachers, which making more interactive lectures by the audio-visual aids. 91.5% students revealed that the present course curriculum is helpful for preparing for the higher studies as well as also very useful for the employability purpose. Overall academic response was found to be 95.3%.



Registrati S.V.P. Uni. of Agri. & Tech. Meerut-250110 (U.P.)

P

Registrar S.V.P. Uni. of Agri. & Tech. Meerut-250110 (U.P.)

Dosn College of Agriculture

S.V.P.U. of Agriculture & Technology, Meerut

CURRICULUM FEEDBACK- STUDENTS

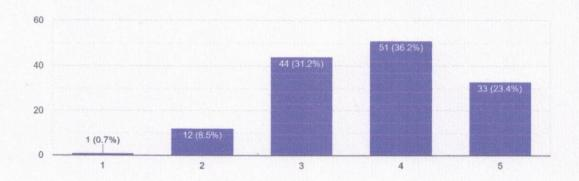
ANALYSIS REPORT

ACADEMIC SESSION:

2020-21

Q.1. Does the curriculum provide more flexibility and diversity among the offered courses across the programme?

Options	Number of Responses
Excellent	33
Very Good	. 51
Good	44
Average	12
Poor	01
Total	141

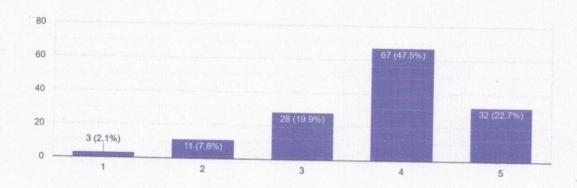


Regular S.V.P. Uni. of Agri. & Tech. Meerut-250110 (U.P.)

College of Agriculture

Q.2. The depth of the course content is adequate in relation to the expected course outcomes (Cos).

Number of Responses
67
28
11
03
141

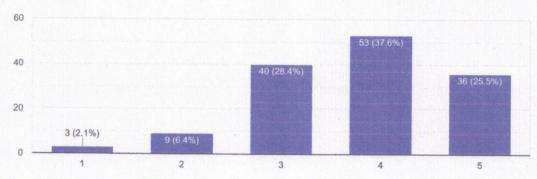


Regularian S.V.P. Uni. of Agri. & Tech. Meerut-250110 (U.P.)

Coffee of Agriculture

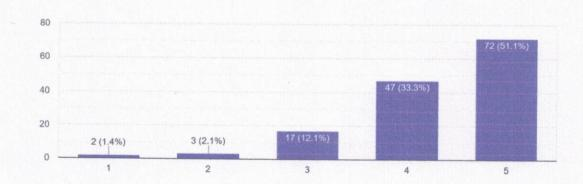
Q.3. To what extent the present course curriculum is helpful in going for higher studies / self-employment.

Options	Number of Responses
Excellent	36
Very Good	53
Good	40
Average	09
Poor	03
Total	141



Q.4. Teachers Punctuality and regularity in taking Classes?

Options	Number of Responses
Excellent	72
Very Good	47
Good	17
Average	03
Poor	02
Total	141



Registrat S.V.P. Uni. of Agri. & Tech. Meerut-250110 (U.P.)

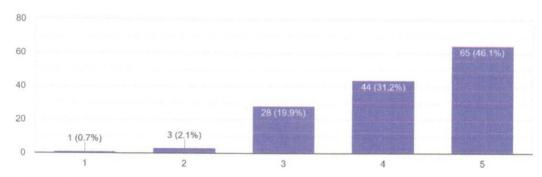
College of Agriculture

P

Registrar S.V.P. Uni. of Agri. & Tech. Meerus-250110 (U.P.) Page

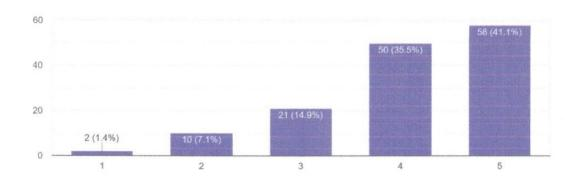
Q.5. The teacher possesses deep knowledge of the subject taught and able to communicate properly.

Options	Number of Responses
Excellent	65
Very Good	44
Good	28
Average	03
Poor	01
Total	141



Q.6. The syllabus was completely covered by the teacher in the class?

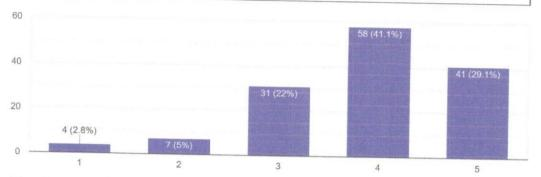
Options	Number of Responses
Excellent	58
Very Good	50
Good	21
Average	10
Poor	02
Total	141



Meerut-250110 (U.P.)

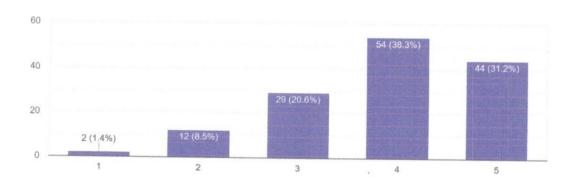
Q.7. The lectures are properly organized for unit/section in syllabus?

Number of Responses
71
5.8
58 31
07
04
141



Q.8. Teacher use ICT tools or modern teaching aids gazettes such as LCD projectors, online teaching platforms, web resources etc.?

Options	Number of Responses
Excellent	44
Very Good	54
Good	29
Average	12
Poor	02
Total	141



Registrat S.V.P. Uni. of Agri. & Tech. Meerut-250110 (U.P.)

Carloge of Agriculture

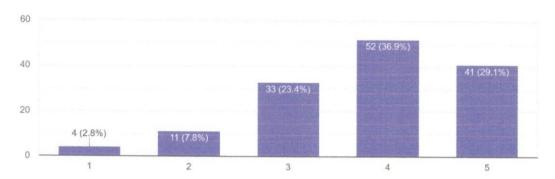
Dagigtman

Registrar S.V.P. Uni. of Agri. & Tech. Meerut-250110 (U.P.)

Page /

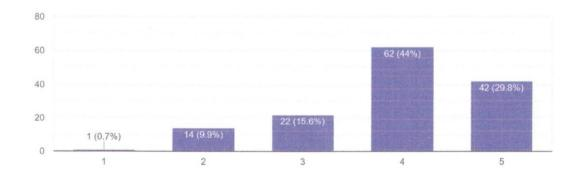
Q.9. The teacher illustrates the concept through examples and applications.

Options	Number of Responses
Excellent	41
Very Good	52
Good	33
Average	11
Poor	04
Total	141



Q.10. Students were encouraged to ask question, to make lectures interactive and lively?

Options	Number of Responses
Excellent	42
Very Good	62
Good	22
Average	14
Poor	01
Total	141



Registrat

Registrat

S.V.P. Uni. of Agri. & Tech.

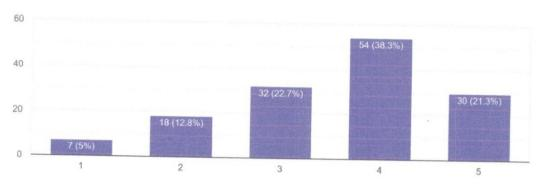
Meerul-250110 (U.P.)

W.

Registrar S.V.P. Uni. of Agri. & Tech. Meerut-250110 (U.P.) Page 8

Q.11. The laboratory experiments enhanced my understanding of the concepts and enabled me to relate theory to practice (Experimental learning).

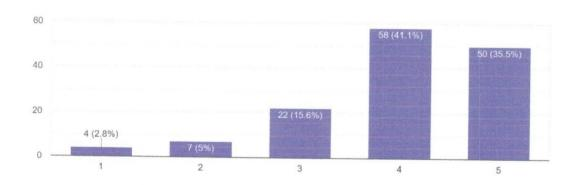
Options	Number of Responses
Excellent	30
Very Good	54
Good	32
Average	18
Poor	07
Total	141



Q.12. Fairness of the internal evaluation process by the teachers.

College of Agriculture

Options	Number of Responses
Excellent	50
Very Good	58
Good	22
Average	07
Poor	04
Total	141

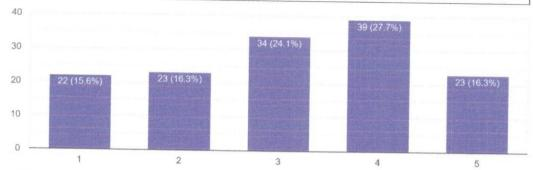


Registrat S.V.P. Uni. of Agri. & Tech. Meerut-250110 (U.P.)

Registrar S.V.P. Uni. of Agri. & Tech. Meerut-250110 (U.P.) Page

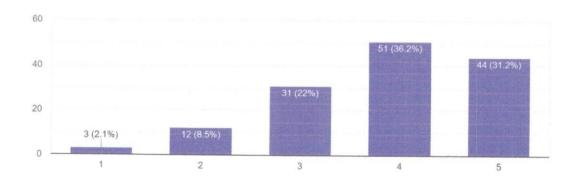
Q.13. The institute take active interest in promoting internship /filed visits/Educational tour opportunities for the students.

Options	Number of Responses
Excellent	23
Very Good	39
Good	34
Average	23
Poor	22
Total	141



Q.14. Teacher is able to identify your weakness and help you to overcome them

Options	Number of Responses
Excellent	44
Very Good	51
Good	31
Average	12
Poor	03
Total	141



Registral S.V.P. Uni. of Agri. & Tech. Meerul-250110 (U.P.)

S.V.P.U. of Agriculture & Technology, Meerut

CURRICULUM FEEDBACK- STUDENTS

2021-22

SUMMARY REPORT OF ANALYSIS

Student feedback were obtained from students of UG & PG students from College of Veterinary & Animal Sciences, SVPUAT, Meerut on the prescribed feedback Performa. Feedback were recoded from **198** students on 14 parameters on five-point scale i.e. Excellent (5), Very good (4), Good (3), Average (2) and Poor (1). The responses are as follows:

Parameter	Percentage (%)
Excellent	28.5
V. Good	39.1
Good	27.7
Average	4.3
Poor	0.4

Almost 95.3% students are highly satisfied with the depth of the syllabus which covered all aspects of curriculum including communication skills, learning skills (in terms of Practical, Communication, Team work, Leadership, Research) as excellent. Subject to the condition of Corona-19 and government regulation all the teaching staff took their classes via online mode by using Zoom, Google meets etc. 100% of response from the students reflects the use of smart classes and ICT technology by the teachers, which making more interactive lectures by the audio-visual aids. 91.5% students revealed that the present course curriculum is helpful for preparing for the higher studies as well as also very useful for the employability purpose. Overall academic response was found to be 95.3%.

Keg Bir ai S.V.P. Uni. of Agri. & Tech. Meerut-250110 (U.P.)

> Registrar S.V.P. Uni. of Agri. & Tech. Meerut-250110 (U.P.)

2

S.V.P.U. of Agriculture & Technology, Meerut

CURRICULUM FEEDBACK- STUDENTS ANALYSIS REPORT

ACADEMIC SESSION:

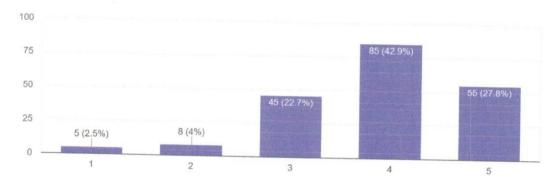
2021-22

Q.1. Does the curriculum provide more flexibility and diversity among the offered courses across the programme?

Number of Responses
55
85
45
08
05
198

Does the curriculum provide more flexibility and diversity among the offered courses across the programme

198 responses



Revision S.V.P. Uni. of Agri. & Tech. Meerut-250110 (U.P.)

P

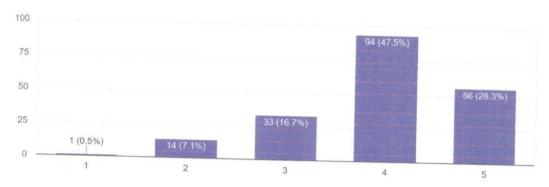
Registrar S.V.P. Uni. of Agri. & Tech. Meerut-250110 (U.P.)

OCTOR STATE OF THE PARTY OF THE

Q.2. The depth of the course content is adequate in relation to the expected course outcomes (Cos).

Options	Name have a 6 D
Excellent	Number of Responses
Very Good	56
	94
Good	33
Average	1/
Poor	14
	01
Total	198

The depth of the course content is adequate in relation to the expected course outcomes (Cos) 198 responses



Registral S.V.P. Uni. of Agri. & Tech. Meerut-250110 (U.P.)

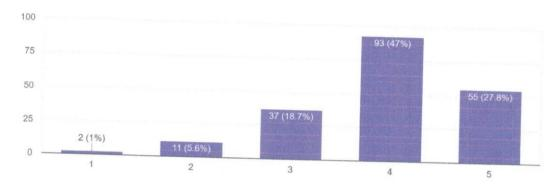
Down College of Agriculture

Registrar S.V.P. Uni. of April & Tech. Meerut-2500 (April 1997) Q.3. To what extent the present course curriculum is helpful in going for higher studies / self-employment.

Options	Number of D
Excellent	Number of Responses
Very Good	55
	93
Good	37
Average	11
Poor	11
Total	02
	198

To what extent the present course curriculum is helpful in going for higher studies / self-employment

198 responses



Registrat S.V.P. Uni. of Agri. & Tech. Meerut-250110 (U.P.)

> Registrar S.V.P. Uni. of Agri. & Tech. Meerut-250110 (U.P.)

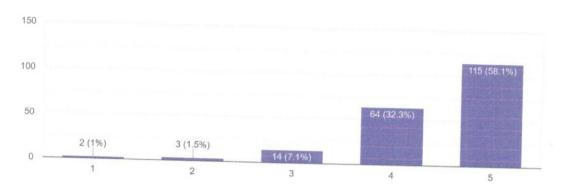
5

Chilles of Agriculture

Q.4. Teachers Punctuality and regularity in taking Classes?

Options	BY 1
Excellent	Number of Responses
Very Good	115
	64
Good	14
Average	03
Poor	
Total	02
Total	198

Teachers Punctuality and regularity in taking Classes? 198 responses



Agri. & Tech. S.V.P. Uni. of Meerut-250110 (U.P.)

Registrar S.V.P. Uni. of Agri. & Tech. Meerut-250110 (U.P.)

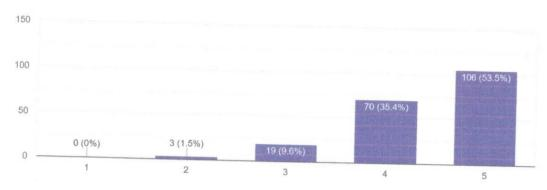
6

College of Agriculture

Q.5. The teacher possesses deep knowledge of the subject taught and able to communicate properly.

Options	Number of B
Excellent	Number of Responses
Very Good	106
	70
Good	19
Average	1)
Poor	03
	0
Total	198

The teacher possesses deep knowledge of the subject taught and able to communicate properly 198 responses



Registral S.V.P. Uni. of Agri. & Tech. Meerut-250110 (U.P.)

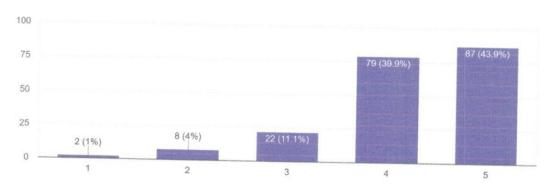
> Registrar S.V.P. Uni. of Agri. & Tech. Meerut-250110 (U.P.)

12 Jon of printing

Q.6. The syllabus was completely covered by the teacher in the class?

Omtion	
Options	Number of Responses
Excellent	87
Very Good	01
	79
Good	22
Average	
	08
Poor	02
Total	
	198

The syllabus was completely covered by the teacher in the class 198 responses



Registral S.V.P. Uni. of Agri. & Tech. Meerut-250110 (U.P.)

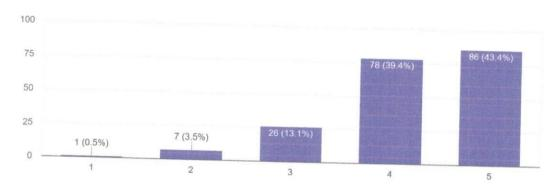
> Registrar S.V.P. Uni. of Agri. & Tech. Meerut-250110 (U.P.)

Of Dege of Agriculture

Q.7. The lectures are properly organized for unit/section in syllabus?

0-41	
Options	Number of Responses
Excellent	
Very Good	86
	78
Good	26
Average	
	07
Poor	01
Total	
	198

The lectures are properly organized for unit/section in syllabus ? 198 responses



Registrat S.V.P. Uni. of Agri. & Tech. Mecrut-250110 (U.P.)

> Registrar S.V.P. Uni. of Agri. & Tech. Meerut-250110 (U.P.)

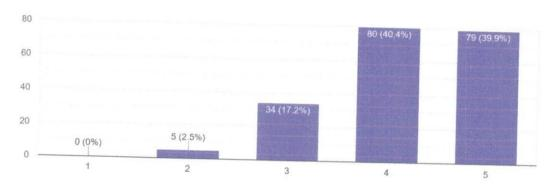
Estable >

Q.8. Teacher use ICT tools or modern teaching aids gazettes such as LCD projectors, online teaching platforms, web resources etc.?

Options	W1 0-
Excellent	Number of Responses
	79
Very Good	80
Good	34
Average	
Poor	05
Total	0
Total	198

Teacher use ICT tools or modern teaching aids gazettes such as LCD projectors, online teaching platforms, web resources etc.?

198 responses



Registral
S.V.P. Uni. of Agri. & Tech.
Meerut-250110 (U.P.)

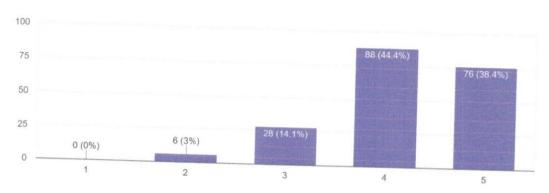
Registrar S.V.P. Uni. of Agri. & Tech. Meerut-250110 (U.P.)

College of Agriculture

Q.9. The teacher illustrates the concept through examples and applications.

11
Number of Responses
76
88
28
06
0
198

The teacher illustrates the concept through examples and applications 198 responses



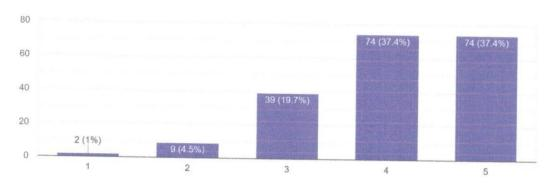
Registral S.V.P. Uni. of Agri. & Tech. Mecrut-250110 (U.P.)

> Registrar S.V.P. Uni. of Agri. & Tech. Meerut-250110 (U.P.)

Q.10. Students were encouraged to ask question, to make lectures interactive and lively?

Options	Number of Responses
Excellent	74
Very Good	74
Good	39
Average	09
Poor	02
Total	198

Students were encouraged to ask question, to make lectures interactive and lively ? 198 responses



Registral S.V.P. Uni. of Agri. & Tech. Meerut-250110 (U.P.)

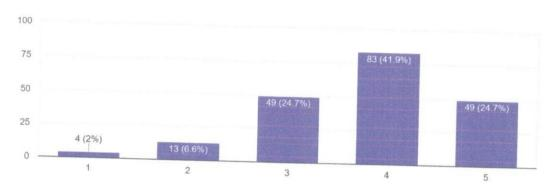
Octobe of Agriculture

Q.11. The laboratory experiments enhanced my understanding of the concepts and enabled me to relate theory to practice (Experimental learning).

Options	200
Excellent	Number of Responses
	49
Very Good	83
Good	49
Average	
Poor	13
Total	04
IUI	198

The laboratory experiments enhanced my understanding of the concepts and enabled me to relate theory to practice (Experimental learning)

198 responses



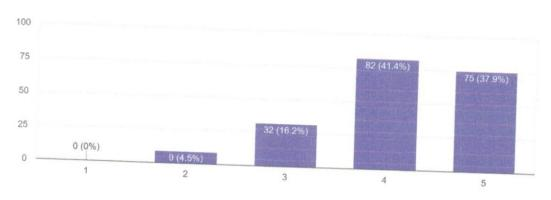
Agri. & Tech. Meerut-250110 (U.P.)

Ox Begge of Agriculture

Q.12. Fairness of the internal evaluation process by the teachers.

	J tottoriord,
Options	Nyambar - C 73
Excellent	Number of Responses
Very Good	75
Good	82
	32
Average	09
Poor	0
Total	U
	198

Fairness of the internal evaluation process by the teachers 198 responses



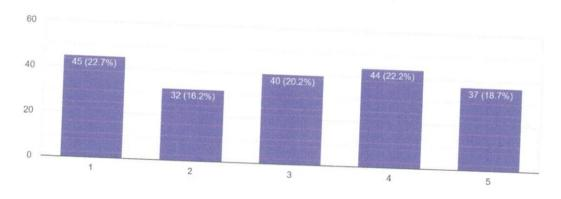
Registrat S.V.P. Uni. of Agri. & Tech. Meerut-250110 (U.P.)

Constant Serioulture

Q.13. The institute take active interest in promoting internship /filed visits/Educational tour opportunities for the students.

Options	
Excellent	Number of Responses
Very Good	37
Good	44
Average	40
Poor	32
Total	45
Iotai	198

The institute take active interest in promoting internship /filed visits/Educational tour opportunities 198 responses



Agri. & Tech. S.V.P. Uni. of Meerut-250110 (U.P.)

> Registrar S.V.P. Uni. of Agri. & Tech. Meerut-250110 (11 P)

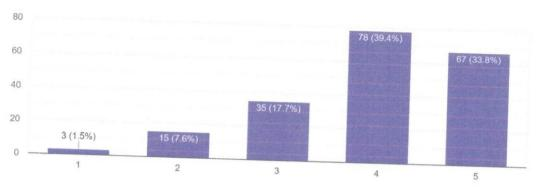
15

Chiloge of Agriculture

Q.14. Teacher is able to identify your weakness and help you to overcome them

Options	Warman Land Com
Excellent	Number of Responses
Very Good	67
Good	78
	35
Average	15
Poor	
Total	03
	198

Teacher is able to identify your weakness and help you to overcome them $^{\rm 198\,responses}$



Registrat S.V.P. Uni. of Agri. & Tech. Meerut-250110 (U.P.)

Dean Veterinary & Animal Science

Cologe of Agriculture

College of Veterinary & Animal Sciences

S.V.P.U. of Agriculture & Technology, Meerut

CURRICULUM FEEDBACK- STUDENTS

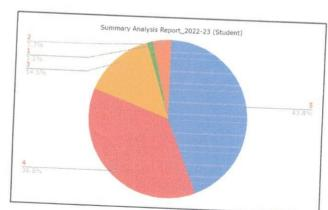
2022-23

SUMMARY REPORT OF ANALYSIS

Student feedback were obtained from students of UG & PG students from College of Veterinary & Animal Sciences, SVPUAT, Meerut on the prescribed feedback Performa. Feedback were recoded from **286** students on 14 parameters on five-point scale i.e. Excellent (5), Very good (4), Good (3), Average (2) and Poor (1). The responses are as follows:

Percentage (%)
43.8
36.4
14.5
3.7
1.0

Almost 94.7% students are highly satisfied with the depth of the syllabus which covered all aspects of curriculum including communication skills, learning skills (in terms of Practical, Communication, Team work, Leadership, Research) as excellent. 95.1% students revealed that the present course curriculum is helpful for preparing for the higher studies as well as also very useful for the employability purpose. 97.5 % students revealed that the teachers possess deep knowledge about their subjects and able to communicate properly. 95.8% students also releveled that the teachers using ICT technology while taking their lectures, which shows the interactive and interactive between the teacher and students. The feedback from the students revels that quality of the course content, curriculum design & development, course coverage, knowledge, skill, sincerity & commitment level of teacher, learning out comes, student teacher relationship, student support system, interactive classroom & fairness in the examination are very well appreciated by the students.



College of Agriculture

Registral S.V.P. Uni. of Agri. & Tech. Mecrut-250110 (U.P.)

Dean Veterinary & Animal Science

College of Veterinary & Animal Sciences

S.V.P.U. of Agriculture & Technology, Meerut

CURRICULUM FEEDBACK- STUDENTS

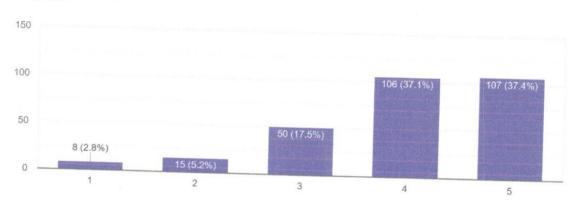
ANALYSIS REPORT

ACADEMIC SESSION: 2022-23

Q.1. Does the curriculum provide more flexibility and diversity among the offered courses across the programme?

Options	Number of Bear
Excellent	Number of Responses
Very Good	107
Good	106
	50
Average	15
Poor	08
Total	286

Does the curriculum provide more flexibility and diversity among the offered courses across the programme 286 responses



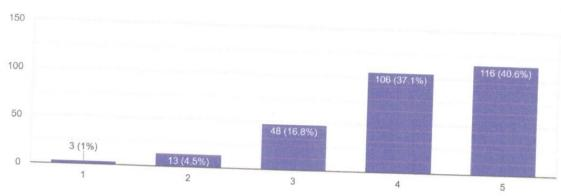
Meerut-250110 (U.P.)

Veterinary & Animal Science

Q.2. The depth of the course content is adequate in relation to the expected course outcomes (Cos).

Options	Br
Excellent	Number of Responses
Very Good	116
Good	106
A STATE OF THE PARTY OF THE PAR	48
Average	13
Poor	03
Total	
	286

The depth of the course content is adequate in relation to the expected course outcomes (Cos) ^{286 responses}



Registral S.V.P. Uni. of Agri. & Tech. Meerut-250110 (U.P.)

Dean Veterinary & Animal Science

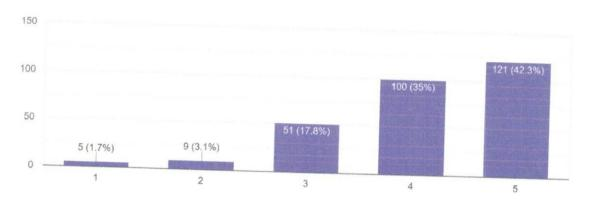
Down Others of Agriculture

Q.3. To what extent the present course curriculum is helpful in going for higher studies / self-employment.

Options	Number CD
Excellent	Number of Responses
Very Good	121
	100
Good	51
Average	09
Poor	
Total	05
Iotai	286

To what extent the present course curriculum is helpful in going for higher studies / self-employment

286 responses



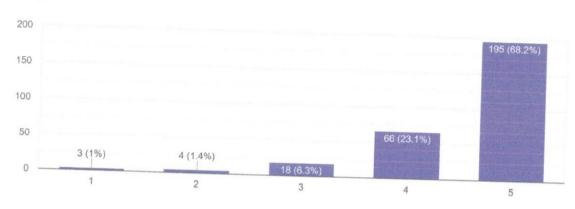
Agri. & Tech. S.V.P. Uni. of Meerut-250110 (U.P.)

Veterinary & Animal Science

Q.4. Teachers Punctuality and regularity in taking Classes?

Options	
Excellent	Number of Responses
Very Good	195
Good	66
	18
Average Poor	04
Total	03
Total	286

Teachers Punctuality and regularity in taking Classes ? ²⁸⁶ responses



Registrat
S.V.P. Uni. of Agri. & Tech.
Meerut-250110 (U.P.)

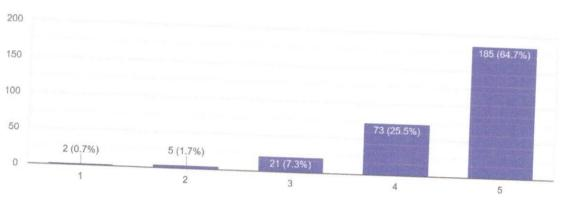
Dean
Veterinary & Animal Science

College of Agriculture

Q.5. The teacher possesses deep knowledge of the subject taught and able to communicate properly.

Options	77
Excellent	Number of Responses
Very Good	185
Good	73
Average	21
Poor	05
Total	02
IOCAI	286

The teacher possesses deep knowledge of the subject taught and able to communicate properly ²⁸⁶ responses



Registrat
S.V.P. Uni. of Agri. & Tech.
Meerut-250110 (U.P.)

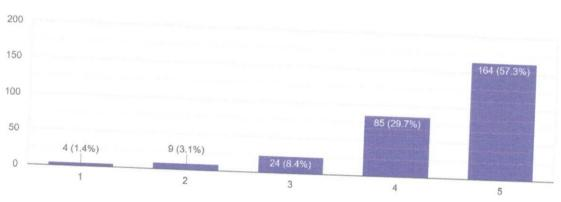
Dean Veterinary & Animal Science

> Registrar S.V.P. Uni. of Avance of Meerut-2500 1000

Q.6. The syllabus was completely covered by the teacher in the class?

Options	the teacher in the class
Excellent	Number of Responses
Very Good	164
Good	85
Average	24
Poor	09
Total	04
Total	286

The syllabus was completely covered by the teacher in the class ²⁸⁶ responses



Registral
S.V.P. Uni. of Agri. & Tech.
Meerut-250110 (U.P.)

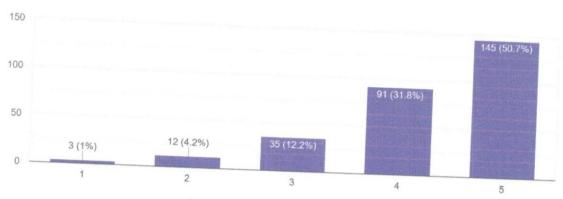
Dean Veterinary & Animal Science

Deep Deep of Agricolture

Q.7. The lectures are properly organized for unit/section in syllabus?

Options	section in syllabus?
Excellent	Number of Responses
Very Good	145
Good	91
Average	35
Poor	12
Total	03
Total	286

The lectures are properly organized for unit/section in syllabus ? ^{286 responses}



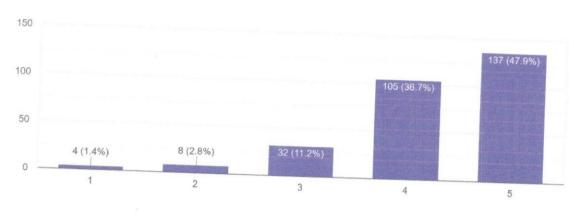
Dean
Veterinary & Animal Science

Registrat S.V.P. Uni. of Agri. & Tech. Meerut-250110 (U.P.)

Q.8. Teacher use ICT tools or modern teaching aids gazettes such as LCD projectors, online teaching platforms, web resources etc.?

Options	BT. 4
Excellent	Number of Responses
Very Good	137
Good	105
	32
Average	08
Poor	04
Total	286

Teacher use ICT tools or modern teaching aids gazettes such as LCD projectors, online teaching platforms, web resources etc.? 286 responses



Meerut-250110 (U.P.)

Veterinary & Animal Science

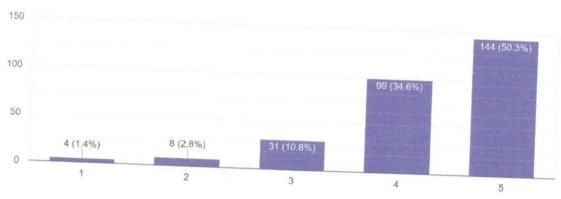
Registrar S.V.P. Uni. of Agri. & Tech. Meerut-250110 (U.P.)

College of Agriculture

Q.9. The teacher illustrates the concept through examples and applications.

Options	and a
Excellent	Number of Responses
Very Good	144
Good	99
Average	31
Poor	08
Total	04
- otal	286

The teacher illustrates the concept through examples and applications ²⁸⁶ responses



Registrar S.V.P. Uni. of Agri. & Tech. Meerut-250110 (U.P.)

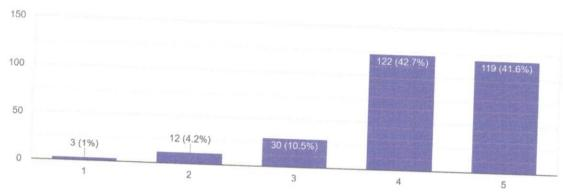
Dean Veterinary & Animal Science

College of Agriculture

Q.10. Students were encouraged to ask question, to make lectures interactive and lively?

Options	N1 0 =
Excellent	Number of Responses
Very Good	119
Good	122
	30
Average	12
Poor	
Total	03
	286

Students were encouraged to ask question, to make lectures interactive and lively?



Dean
Veterinary & Animal Science

Registrati Registrati N.V.P. Uni. of Agri. & Tech. Meerut-250110 (U.P.)

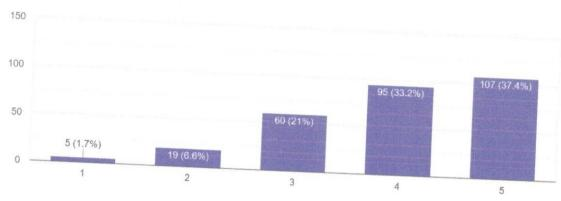
Registrar S.V.P. Uni. of Agri. & Tech. Meerut-250110 (U.P.)

College of Agricollure

Q.11. The laboratory experiments enhanced my understanding of the concepts and enabled me to relate theory to practice (Experimental learning).

Options	experiment of the control of the con
Excellent	Number of Responses
Very Good	107
Good	95
Average	60
Poor	19
Total	05
20101	286

The laboratory experiments enhanced my understanding of the concepts and enabled me to relate theory to practice (Experimental learning)



Registrat Registrat S.V.P. Uni. of Agri. & Tech. Meerut-250110 (U.P.)

Dean Veterinary & Animal Science

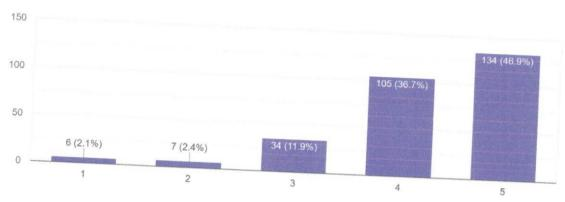
> Registrar S.V.P. Uni. of Agri. & Tech. Meerut-250110 (U.P.)

College of a piecellon

Q.12. Fairness of the internal evaluation process by the teachers.

Options	the teachers
Excellent	Number of Responses
Very Good	134
Good	105
Average	34
Poor	07
Total	06
2 O C G I	286

Fairness of the internal evaluation process by the teachers 286 responses



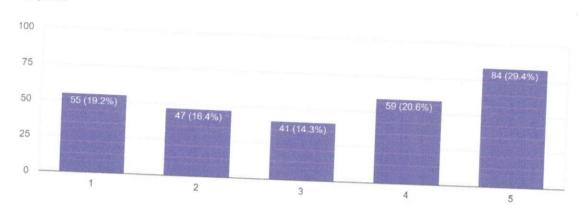
Agri. & Tech. Meerut-250110 (U.P.)

Veterinary & Animal Science Dean

Q.13. The institute take active interest in promoting internship /filed visits/Educational tour opportunities for the students.

Options	37. 4
Excellent	Number of Responses
Very Good	84
Good	59
Average	41
Poor	47
Total	55
Total	286

The institute take active interest in promoting internship /filed visits/Educational tour opportunities for the students 286 responses



Registrati S.V.P. Uni. of Agri. & Tech. Meerut-250110 (U.P.)

Dean Veterinary & Animal Science

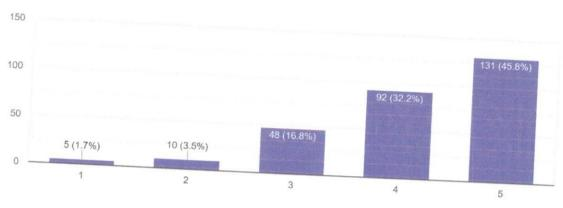
> Registrar S.V.P. Uni. of Agri. & Tech. Meerut-250110 (U.P.)

College of Agriculture

Q.14. Teacher is able to identify your weakness and help you to overcome them

Options	
Excellent	Number of Responses
Very Good	131
Good	92
Average	48
Poor	10
Total	05
- 0 000	286

Teacher is able to identify your weakness and help you to overcome them ²⁸⁶ responses



Dean Veterinary & Animal Science

> Registrat S.V.P. Uni. of Agri. & Tech Meerut-250110 (U.P.)

The second

COLLEGE OF AGRICULTURE

SARDAR VALLABHBHAI PATEL UNIVERSITY OF AGRICULTURE & TECHNOLOGY, MEERUT-250110





1.4 FEEDBACK SYSTEM

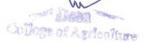
1.4.1 STRUCTURED FEEDBACK FOR CURRICULUM DESIGN & REVIEW OF SYLLABUS

ANALYSIS REPORT- STUDENT

(2018-2019)



Registrar S.V.P. Uni. of Agri. & Tech. Meerut-250110 (U.P.)



S.V.P.U. of Agriculture & Technology, Meerut

CURRICULUM FEEDBACK-STUDENTS

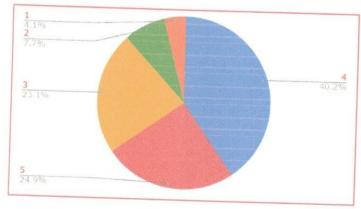
2018-19

SUMMARY REPORT OF ANALYSIS

Student feedback were obtained from students of UG & PG students from College of Agriculture, SVPUAT, Meerut on the prescribed feedback Performa. Feedback were recoded from 89 students on 14 parameters on five-point scale i.e. Excellent (5), Very good (4), Good (3), Average (2) and Poor (1). The responses are as follows:

Parameter	Percentage (%)
Excellent	24.5
V. Good	40.2
Good	23.1
Average	7.7
Poor	4.1

Almost 64.7% students are highly satisfied with the depth of the syllabus which covered all aspects of curriculum including communication skills, learning skills (in terms of Practical, Communication, Team work, Leadership, Research) as excellent. 82.1% students revealed the punctuality and regularity of the teachers in the classes. It reflects the seriousness of the teachers to their respective courses. 100% of response from the students reflects the use of smart classes and ICT technology by the teachers, which making more interactive lectures by the audio-visual aids. 89.9% students revealed that the present course curriculum is helpful for preparing for the higher studies as well as also very useful for the employability purpose. Overall academic response was found to be 87.8%.







S.V.P.U. of Agriculture & Technology, Meerut

CURRICULUM FEEDBACK- STUDENTS

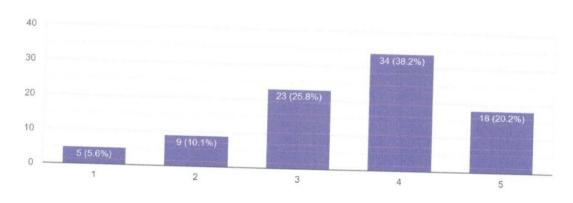
ANALYSIS REPORT

ACADEMIC SESSION:

2018-19

Q.1. Does the curriculum provide more flexibility and diversity among the offered courses across the programme?

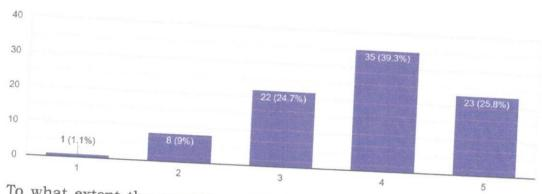
Options	Wymah an a C T
Excellent	Number of Responses
Very Good	18
	34
Good	23
Average	
Poor	09
Total	05
TOTAL	89



Coffee of Aside Stone

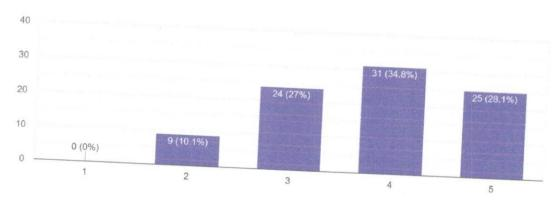
Q.2. The depth of the course content is adequate in relation to the expected course outcomes (Cos).

Options	
Excellent	Number of Responses
ery Good	23
Good	35
Average	22
Poor	08
Total	01
	89



Q.3. To what extent the present course curriculum is helpful in going for higher studies / self-employment.

Options	Warm 1
Excellent	Number of Responses
Very Good	25
Good	31
Average	24
Poor	09
Total	0
Total	89



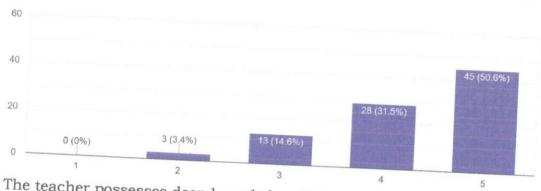
P

Registrar S.V.P. Uni. of Agri. & Tech. Meerut-250110 (U.P.)



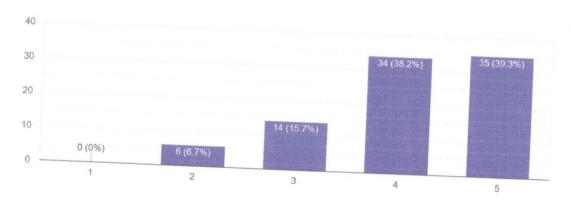
Q.4. Teachers Punctuality and regularity in taking Classes?

Options	regularity in taking Classes?
Excellent	Number of Responses
Very Good	45
Good	28
Average	13
Poor	03
Total	0
- 5 0002	89



Q.5. The teacher possesses deep knowledge of the subject taught and able to communicate properly.

Options	W 1
Excellent	Number of Responses
Very Good	35
Good	34
Average	14
Poor	06
Total	0
TOTAL	89



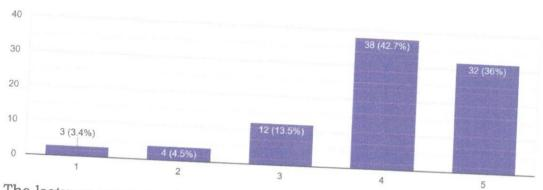
R

Registrar S.V.P. Uni. of Agri. & Tech. Meerut-250110 (U.P.)



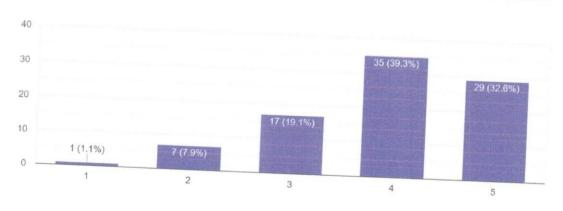
Q.6. The syllabus was completely covered by the teacher in the class?

Options	the teacher in the
Excellent	Number of Responses
Very Good	32
Good	38
Average	12
Poor	04
Total	03
10121	89



Q.7. The lectures are properly organized for unit/section in syllabus?

Options	W1
Excellent	Number of Responses
Very Good	29
Good	35
Average	17
Poor	07
Total	01
Total	89

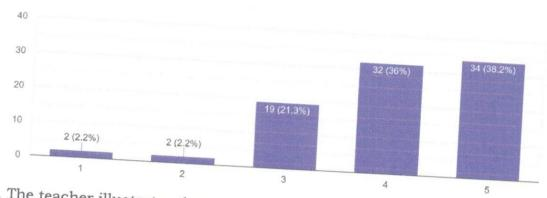


Registrar S.V.P. Uni. of Agri. & Tech Meerut-250110 (UP)

College of Agriculture

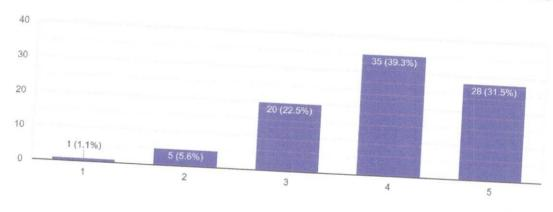
Q.8. Teacher use ICT tools or modern teaching aids gazettes such as LCD projectors, online teaching platforms, web resources etc.?

Options	resources etc.?
Excellent	Number of Responses
ery Good	34
Good	32
Average	19
Poor	02
Total	02
	89



Q.9. The teacher illustrates the concept through examples and applications.

Options	and a
Excellent	Number of Responses
Very Good	28
Good	35
Average	20
Poor	05
Total	01
	89



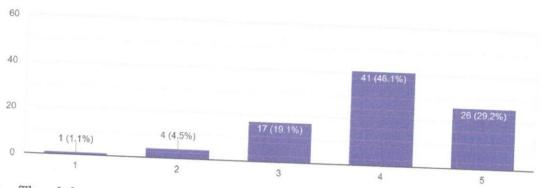


Registrar S.V.P. Uni. of April 17 Tach Meerut-2507



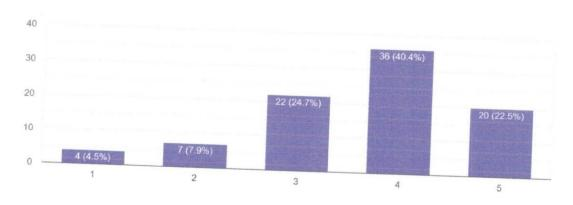
Q.10. Students were encouraged to ask question, to make lectures interactive and lively?

Options	47
Excellent	Number of Responses
Very Good	26
Good	41
Average	17
Poor	04
Total	01
Total	89



Q.11. The laboratory experiments enhanced my understanding of the concepts and enabled me to relate theory to practice (Experimental learning).

Options	5 Proceed (BAPCTIME)
Excellent	Number of Responses
Very Good	20
	36
Good	22
Average	07
Poor	04
Total	
	89

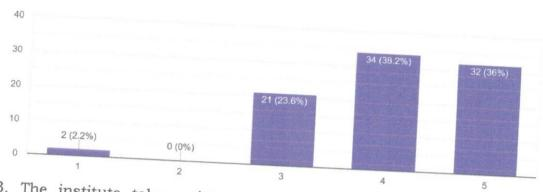






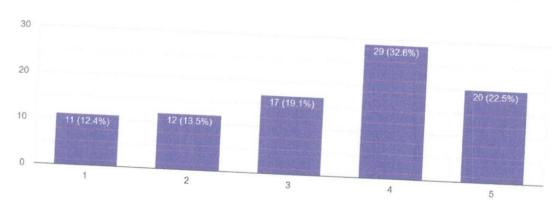
Q.12. Fairness of the internal evaluation process by the teachers.

Options	by the teachers.
Excellent	Number of Responses
Very Good	32
Good	34
Average	21
Poor	0
Total	02
	89



Q.13. The institute take active interest in promoting internship /filed visits/Educational tour opportunities for the students.

Options	-
Excellent	Number of Responses
Very Good	20
Good	29
Average	17
Poor	12
Total	11
- ocar	89



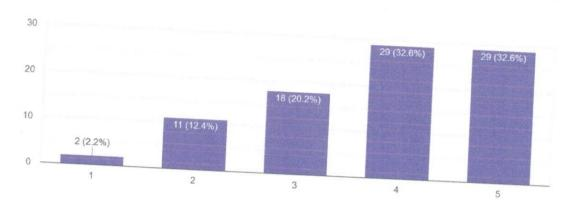
P

Registrar S.V.P. Uni. of Agri. of Tech. Meerut-2500 (Agri.

Critica of Agricoles

Q.14. Teacher is able to identify your weakness and help you to overcome them

Options	
Excellent	Number of Responses
ery Good	29
Good	29
Average	18
Poor	11
Total	02
	89



S.V.P.U. of Agriculture & Technology, Meerut

CURRICULUM FEEDBACK-STUDENTS

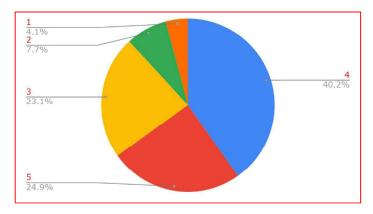
2019-20

SUMMARY REPORT OF ANALYSIS

Student feedback were obtained from students of UG & PG students from College of Agriculture, SVPUAT, Meerut on the prescribed feedback Performa. Feedback were recoded from 89 students on 14 parameters on five-point scale i.e. Excellent (5), Very good (4), Good (3), Average (2) and Poor (1). The responses are as follows:

Parameter	Percentage (%)
Excellent	24.5
V. Good	40.2
Good	23.1
Average	7.7
Poor	4.1

Almost 64.7% students are highly satisfied with the depth of the syllabus which covered all aspects of curriculum including communication skills, learning skills (in terms of Practical, Communication, Team work, Leadership, Research) as excellent. 82.1% students revealed the punctuality and regularity of the teachers in the classes. It reflects the seriousness of the teachers to their respective courses. 100% of response from the students reflects the use of smart classes and ICT technology by the teachers, which making more interactive lectures by the audio-visual aids. 89.9% students revealed that the present course curriculum is helpful for preparing for the higher studies as well as also very useful for the employability purpose. Overall academic response was found to be 87.8%.



S.V.P.U. of Agriculture & Technology, Meerut

CURRICULUM FEEDBACK-STUDENTS

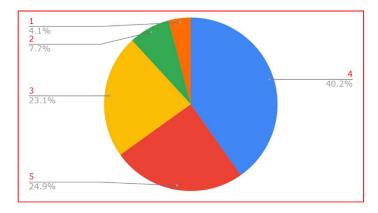
2020-21

SUMMARY REPORT OF ANALYSIS

Student feedback were obtained from students of UG & PG students from College of Agriculture, SVPUAT, Meerut on the prescribed feedback Performa. Feedback were recoded from 89 students on 14 parameters on five-point scale i.e. Excellent (5), Very good (4), Good (3), Average (2) and Poor (1). The responses are as follows:

Parameter	Percentage (%)
Excellent	24.5
V. Good	40.2
Good	23.1
Average	7.7
Poor	4.1

Almost 64.7% students are highly satisfied with the depth of the syllabus which covered all aspects of curriculum including communication skills, learning skills (in terms of Practical, Communication, Team work, Leadership, Research) as excellent. 82.1% students revealed the punctuality and regularity of the teachers in the classes. It reflects the seriousness of the teachers to their respective courses. 100% of response from the students reflects the use of smart classes and ICT technology by the teachers, which making more interactive lectures by the audio-visual aids. 89.9% students revealed that the present course curriculum is helpful for preparing for the higher studies as well as also very useful for the employability purpose. Overall academic response was found to be 87.8%.





COLLEGE OF AGRICULTURE

SARDAR VALLABHBHAI PATEL UNIVERSITY OF AGRICULTURE & TECHNOLOGY, MEERUT-250110





1.4 FEEDBACK SYSTEM

1.4.1 STRUCTURED FEEDBACK FOR CURRICULUM DESIGN & REVIEW OF SYLLABUS

ANALYSIS FEEDBACK REPORT- STUDENT

(2022-2023)

Course Curriculum Development-Students

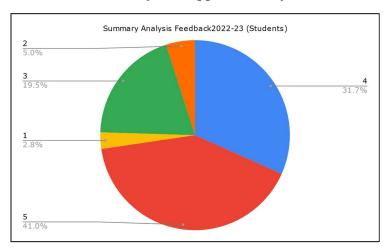
Feedback Analysis of Students- 2022-23

Summary

Student feedback were obtained from students of UG students from College of Agriculture, SVPUAT, Meerut on the prescribed feedback Performa. Feedback was recoded from 203 students on 14 parameters on five-point scale i.e., Excellent (5), Very good (4), Good (3), Average (2) and Poor (1). The responses are as follows:

Parameters	Percentage
Excellent	41.0
Very Good	31.7
Good	19.5
Average	5.0
Poor	2.8

Almost 72.7% students are highly satisfied with the depth of the syllabus which covered all aspects of curriculum including communication skills, learning skills (in terms of Practical, Communication, Team work, Leadership, Research) as excellent. 85.7% students revealed that the present course curriculum is helpful for preparing for the higher studies as well as also very useful for the employability purpose. 68.4% students revealed that the teacher properly taking the classes via ICT tools. This shows the health interaction between the students and teachers. Overall academic response was found to be 92.2%. The feedback from the students revels that quality of the course content, curriculum design & development, course coverage, knowledge, skill, sincerity & commitment level of teacher, learning out comes, student teacher relationship, student support system, interactive classroom & fairness in the examination are very well appreciated by the students.



Dean College of Agriculture

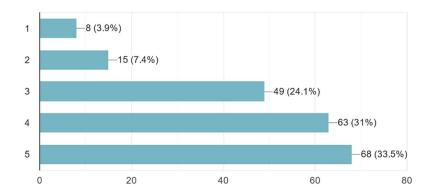
College of Agriculture

Course Curriculum Development-Students

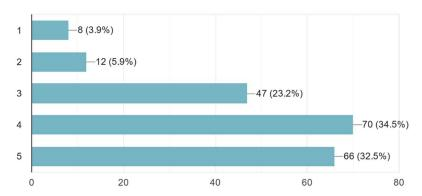
Feedback Analysis of Students- 2022-23

Does the curriculum provide more flexibility and diversity among the offered courses across the programme

203 responses



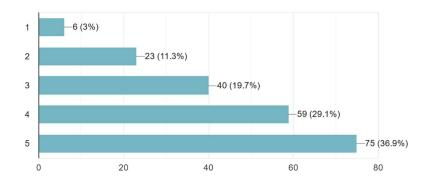
The depth of the course content is adequate in relation to the expected course outcomes (Cos) 203 responses



Dean College of Agriculture

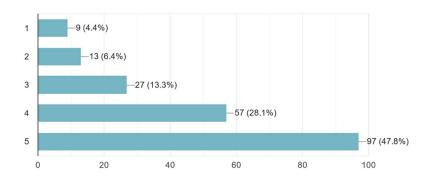
Registrar S.V.P. Uni. of Agri. & Tech. Meerut-250110 (U.P.) To what extent the present course curriculum is helpful in going for higher studies \prime self-employment

203 responses

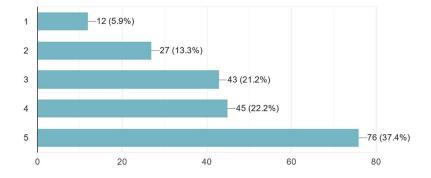


Teachers Punctuality and regularity in taking Classes?

203 responses

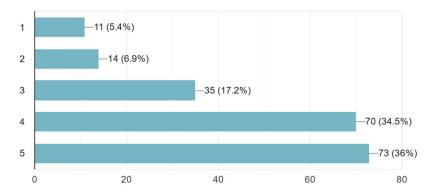


The teacher possesses deep knowledge of the subject taught and able to communicate properly $_{\rm 203\,responses}$

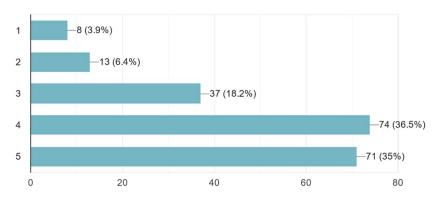




The syllabus was completely covered by the teacher in the class $203 \, \mathrm{responses}$



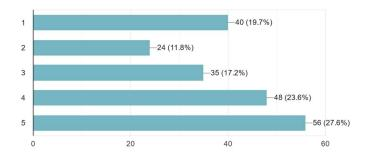
The lectures are properly organized for unit/section in syllabus ? $\ensuremath{\text{203}}$ responses



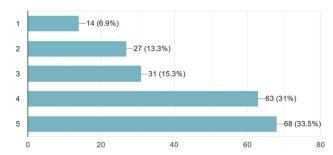
Dean College of Agriculture

Registrar S.V.P. Uni. of Agri. & Tech. Meerut-250110 (U.P.) Teacher use ICT tools or modern teaching aids gazettes such as LCD projectors, online teaching platforms, web resources etc.?

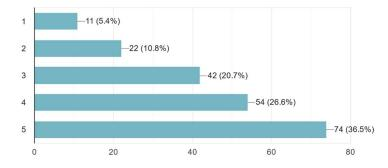
203 responses



The teacher illustrates the concept through examples and applications $_{\rm 203\,responses}$

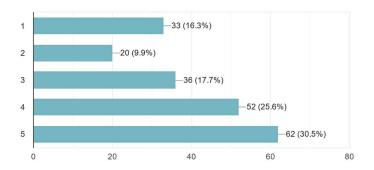


Students were encouraged to ask question, to make lectures interactive and lively ? $_{\rm 203\,responses}$

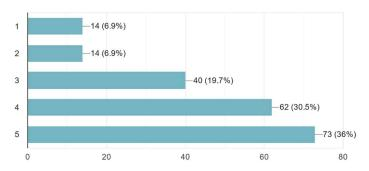


Registrar S.V.P. Uni. of Agri. & Tech. Mecrut-250110 (U.P.) The laboratory experiments enhanced my understanding of the concepts and enabled me to relate theory to practice (Experimental learning)

203 responses

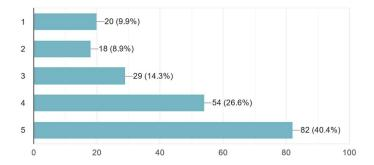


Fairness of the internal evaluation process by the teachers $\ensuremath{\mathtt{203}}$ responses



The institute take active interest in promoting internship /filed visits/Educational tour opportunities for the students

203 responses





COLLEGE OF BIOTECHNOLOGY

SARDAR VALLABHBHAI PATEL UNIVERSITY OF AGRICULTURE & TECHNOLOGY, MEERUT-250110





1.4 FEEDBACK SYSTEM

1.4.1 STRUCTURED FEEDBACK FOR CURRICULUM DESIGN & REVIEW OF SYLLABUS

ANALYSIS REPORT- STUDENT

(2020-2021)



Registrar S.V.P. Uni. of Agri. & Tech. Meerut-250110 (U.P.)

College of Biotechnology

S.V.P.U. of Agriculture & Technology, Meerut

CURRICULUM FEEDBACK-STUDENTS

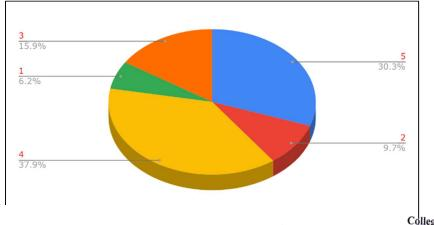
2020-21

SUMMARY REPORT OF ANALYSIS

Student feedback were obtained from students of UG pstudents from College of Biotechnology, SVPUAT, Meerut on the prescribed feedback Performa. Feedback were recoded from **36** students on 14 parameters on five-point scale i.e. Excellent (5), Very good (4), Good (3), Average (2) and Poor (1). The responses are as follows:

Parameter	Percentage (%)
Excellent	30.3
V. Good	37.9
Good	15.9
Average	9.7
Poor	6.2

Almost 68.2% students are highly satisfied with the depth of the syllabus which covered all aspects of curriculum including communication skills, learning skills (in terms of Practical, Communication, Team work, Leadership, Research) as excellent. 91.7% students revealed that the present course curriculum is helpful for preparing for the higher studies as well as also very useful for the employability purpose. Overall academic response was found to be 84.1%. The feedback from the students revels that quality of the course content, curriculum design & development, course coverage, knowledge, skill, sincerity & commitment level of teacher, learning out comes, student teacher relationship, student support system, interactive classroom & fairness in the examination are very well appreciated by the students.



Ravindra Kumar, Dean.

College of Biotechnology

Registrar S.V.P. Uni. of Agri. & Tech. Meerut-250110 (U.P.)

Registrar IP. Uni, of Agri. & Te Vicerut-250110 (U.P.)

COLLEGE OF BIOTECHNOLOGY

SARDAR VALLABHBHAI PATEL UNIVERSITY OF AGRICULTURE & TECHNOLOGY, MEERUT-250110





1.4 FEEDBACK SYSTEM

1.4.1 STRUCTURED FEEDBACK FOR CURRICULUM DESIGN & REVIEW OF SYLLABUS

ANALYSIS REPORT- STUDENT

(2021-2022)



Registrar S.V.P. Uni. of Agri. & Tech. Meerut-250110 (U.P.)

College of BioTechnology

S.V.P.U. of Agriculture & Technology, Meerut

CURRICULUM FEEDBACK-STUDENTS

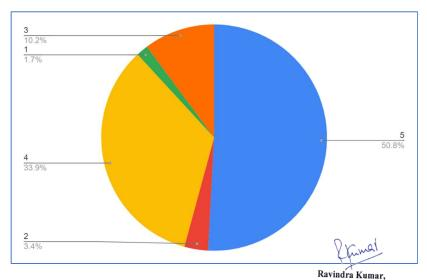
2021-22

SUMMARY REPORT OF ANALYSIS

Student feedback were obtained from students of UG & PG students from College of Biotechnology, SVPUAT, Meerut on the prescribed feedback Performa. Feedback were recoded from 16 students on 28 parameters on five-point scale i.e. Excellent (5), Very good (4), Good (3), Average (2) and Poor (1). The responses are as follows:

Parameter	Percentage (%)
Excellent	50.8
V. Good	33.9
Good	10.2
Average	3.4
Poor	1.7

Almost 84.7% students are highly satisfied with the depth of the syllabus which covered all aspects of curriculum including communication skills, learning skills (in terms of Practical, Communication, Team work, Leadership, Research) as excellent. 93.4% students revealed that the teacher's entire syllabus during the semester. 93.3% students stated that the teachers are using the ICT tools for interactive teaching. 77.8% students revealed that the present course curriculum is helpful for preparing for the higher studies as well as also very useful for the employability purpose.



Registrar S.V.P. Uni. of Agri. & Tech. Meerut-250110 (U.P.)

Registrar
IP. Uni. of Agri. & Tech.
Vicerut-250110 (U.P.)

College of Biotechnology

COLLEGE OF BIOTECHNOLOGY

SARDAR VALLABHBHAI PATEL UNIVERSITY OF AGRICULTURE & TECHNOLOGY, MEERUT-250110





1.4 FEEDBACK SYSTEM

1.4.1 STRUCTURED FEEDBACK FOR CURRICULUM DESIGN & REVIEW OF SYLLABUS

ANALYSIS REPORT- STUDENT

(2022-2023)



College of Biotechnology

S.V.P.U. of Agriculture & Technology, Meerut

CURRICULUM FEEDBACK-STUDENTS

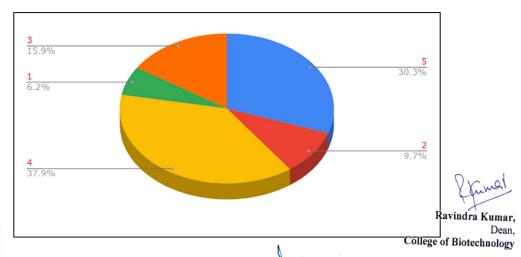
2022-23

SUMMARY REPORT OF ANALYSIS

Student feedback were obtained from students of UG & PG students from College of Biotechnology, SVPUAT, Meerut on the prescribed feedback Performa. Feedback were recoded from 51 students on 14 parameters on five-point scale i.e. Excellent (5), Very good (4), Good (3), Average (2) and Poor (1). The responses are as follows:

Parameter	Percentage (%)
Excellent	30.3
V. Good	37.9
Good	15.9
Average	9.7
Poor	6.2

Almost 68.2% students are highly satisfied with the depth of the syllabus which covered all aspects of curriculum including communication skills, learning skills (in terms of Practical, Communication, Team work, Leadership, Research) as excellent. 91.7% students revealed that the present course curriculum is helpful for preparing for the higher studies as well as also very useful for the employability purpose. Overall academic response was found to be 84.1%. The feedback from the students revels that quality of the course content, curriculum design & development, course coverage, knowledge, skill, sincerity & commitment level of teacher, learning out comes, student teacher relationship, student support system, interactive classroom & fairness in the examination are very well appreciated by the students.



Registrar S.V.P. Uni. of Agri. & Tech. Mecrut-250110 (U.P.)

Registrar IP. Uni. of Agri. & Tech Vicerut-250110 (U.P.)

COLLEGE OF TECHNOLGY

SARDAR VALLABHBHAI PATEL UNIVERSITY OF AGRICULTURE & TECHNOLOGY, MEERUT-250110





1.4 FEEDBACK SYSTEM

1.4.1 STRUCTURED FEEDBACK FOR CURRICULUM DESIGN & REVIEW OF SYLLABUS

ANALYSIS REPORT- STUDENT

(2022-2023)

College of Technology

S.V.P.U. of Agriculture & Technology, Meerut

CURRICULUM FEEDBACK-STUDENTS

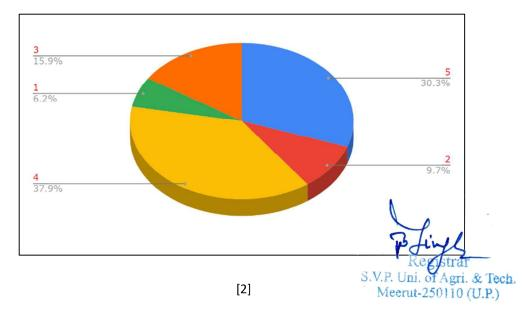
2022-23

SUMMARY REPORT OF ANALYSIS

Student feedback were obtained from students of UG & PG students from College of Technology, SVPUAT, Meerut on the prescribed feedback Performa. Feedback were recoded from 36 students on 14 parameters on five-point scale i.e. Excellent (5), Very good (4), Good (3), Average (2) and Poor (1). The responses are as follows:

Parameter	Percentage (%)
Excellent	30.3
V. Good	37.9
Good	15.9
Average	9.7
Poor	6.2

Almost 68.2% students are highly satisfied with the depth of the syllabus which covered all aspects of curriculum including communication skills, learning skills (in terms of Practical, Communication, Team work, Leadership, Research) as excellent. 91.7% students revealed that the present course curriculum is helpful for preparing for the higher studies as well as also very useful for the employability purpose. The feedback from the students revels that quality of the course content, curriculum design & development, course coverage, knowledge, skill, sincerity & commitment level of teacher, learning out comes, student teacher relationship, student support system, interactive classroom & fairness in the examination are very well appreciated by the students.



COLLEGE OF POST HARVEST-TECHNOLOGY & FOOD PROCESSING

SARDAR VALLABHBHAI PATEL UNIVERSITY OF AGRICULTURE & TECHNOLOGY, MEERUT-250110





1.4 FEEDBACK SYSTEM

1.4.1 STRUCTURED FEEDBACK FOR CURRICULUM DESIGN & REVIEW OF SYLLABUS

ANALYSIS REPORT- STUDENT

(2019-2020)



College of Post-Harvest Technology & Food Processing

S.V.P.U. of Agriculture & Technology, Meerut

CURRICULUM FEEDBACK-STUDENTS

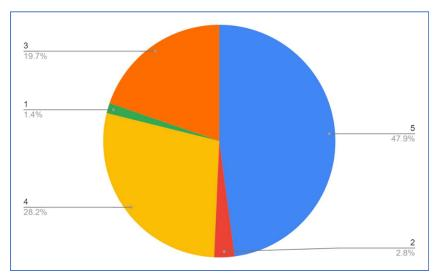
2019-20

SUMMARY REPORT OF ANALYSIS

Student feedback were obtained from students of UG & PG students from College of Post-Harvest Technology & Food Processing, SVPUAT, Meerut on the prescribed feedback Performa. Feedback were recoded from 18 students on 10 parameters on five-point scale i.e. Excellent (5), Very good (4), Good (3), Average (2) and Poor (1). The responses are as follows:

Parameter	Percentage (%)
Excellent	47.9
V. Good	28.2
Good	19.7
Average	2.8
Poor	1.4

Almost 76.1% students are highly satisfied with the depth of the syllabus which covered all aspects of curriculum including communication skills, learning skills (in terms of Practical, Communication, Team work, Leadership, Research) as excellent. 77.8% students revealed that the present course curriculum is helpful for preparing for the higher studies as well as also very useful for the employability purpose.





COLLEGE OF POST HARVEST-TECHNOLOGY & FOOD PROCESSING

SARDAR VALLABHBHAI PATEL UNIVERSITY OF AGRICULTURE & TECHNOLOGY, MEERUT-250110





1.4 FEEDBACK SYSTEM

1.4.1 STRUCTURED FEEDBACK FOR CURRICULUM DESIGN & REVIEW OF SYLLABUS

ANALYSIS REPORT- STUDENT

(2020 - 2021)



Registrar S.V.P. Uni. of Agri. & Tech. Meerut-250110 (U.P.)

College of Post-Harvest Technology & Food Processing

S.V.P.U. of Agriculture & Technology, Meerut

CURRICULUM FEEDBACK-STUDENTS

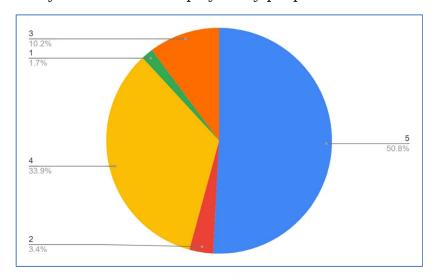
2020-21

SUMMARY REPORT OF ANALYSIS

Student feedback were obtained from students of UG & PG students from College of Post-Harvest Technology & Food Processing, SVPUAT, Meerut on the prescribed feedback Performa. Feedback were recoded from 15 students on 10 parameters on five-point scale i.e. Excellent (5), Very good (4), Good (3), Average (2) and Poor (1). The responses are as follows:

Parameter	Percentage (%)
Excellent	50.8
V. Good	33.9
Good	10.2
Average	3.4
Poor	1.7

Almost 84.7% students are highly satisfied with the depth of the syllabus which covered all aspects of curriculum including communication skills, learning skills (in terms of Practical, Communication, Team work, Leadership, Research) as excellent. 93.4% students revealed that the teacher's entire syllabus during the semester. 93.3% students stated that the teachers are using the ICT tools for interactive teaching. 77.8% students revealed that the present course curriculum is helpful for preparing for the higher studies as well as also very useful for the employability purpose.





COLLEGE OF POST HARVEST-TECHNOLOGY & FOOD PROCESSING

SARDAR VALLABHBHAI PATEL UNIVERSITY OF AGRICULTURE & TECHNOLOGY, MEERUT-250110





1.4 FEEDBACK SYSTEM

1.4.1 STRUCTURED FEEDBACK FOR CURRICULUM DESIGN & REVIEW OF SYLLABUS

ANALYSIS REPORT- STUDENT

(2022-2023)



College of Post-Harvest Technology & Food Processing

S.V.P.U. of Agriculture & Technology, Meerut

CURRICULUM FEEDBACK-STUDENTS

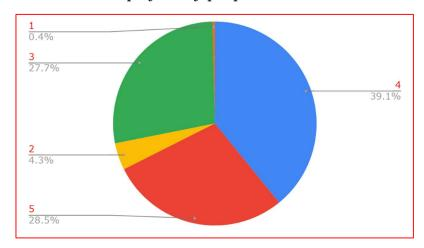
2022-23

SUMMARY REPORT OF ANALYSIS

Student feedback were obtained from students of UG & PG students from College of Post-Harvest Technology & Food Processing, SVPUAT, Meerut on the prescribed feedback Performa. Feedback were recoded from 122 students on 14 parameters on five-point scale i.e. Excellent (5), Very good (4), Good (3), Average (2) and Poor (1). The responses are as follows:

Parameter	Percentage (%)
Excellent	28.5
V. Good	39.1
Good	27.7
Average	4.3
Poor	0.4

Almost 95.3% students are highly satisfied with the depth of the syllabus which covered all aspects of curriculum including communication skills, learning skills (in terms of Practical, Communication, Team work, Leadership, Research) as excellent. Subject to the condition of Corona-19 and government regulation all the teaching staff took their classes via online mode by using Zoom, Google meets etc. 100% of response from the students reflects the use of smart classes and ICT technology by the teachers, which making more interactive lectures by the audio-visual aids. 91.5% students revealed that the present course curriculum is helpful for preparing for the higher studies as well as also very useful for the employability purpose.





College of Post-Harvest Technology & Food Processing

S.V.P.U. of Agriculture & Technology, Meerut

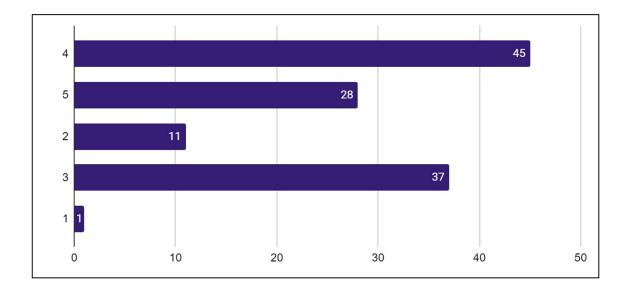
CURRICULUM FEEDBACK-STUDENTS

ANALYSIS REPORT

ACADEMIC SESSION: 2022-23

Q.1. Does the curriculum provide more flexibility and diversity among the offered courses across the programme?

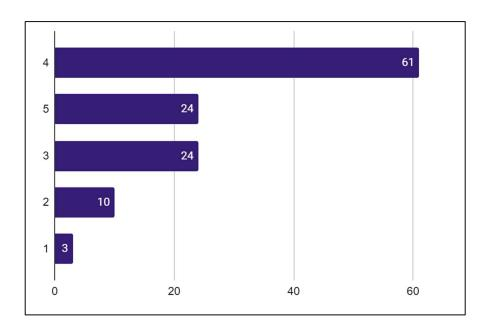
Options	Number of Responses
Excellent	28
Very Good	45
Good	37
Average	11
Poor	01
Total	122





Q.2. The depth of the course content is adequate in relation to the expected course outcomes (Cos).

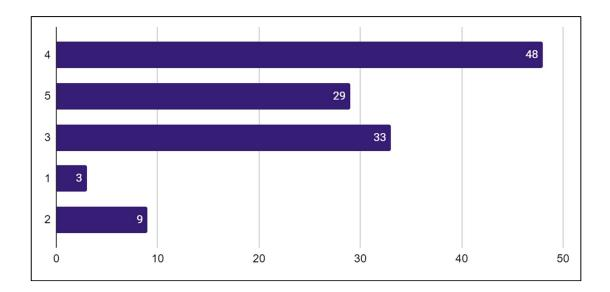
Options	Number of Responses
Excellent	24
Very Good	61
Good	24
Average	10
Poor	03
Total	122





Q.3. To what extent the present course curriculum is helpful in going for higher studies / self-employment.

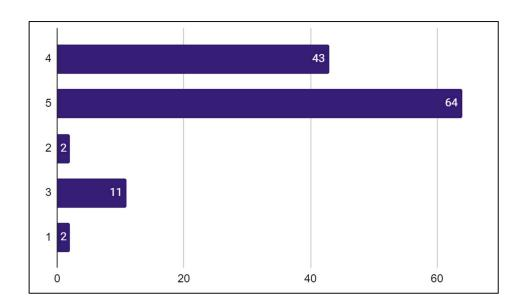
Options	Number of Responses
Excellent	29
Very Good	48
Good	33
Average	09
Poor	03
Total	122





Q.4. Teachers Punctuality and regularity in taking Classes?

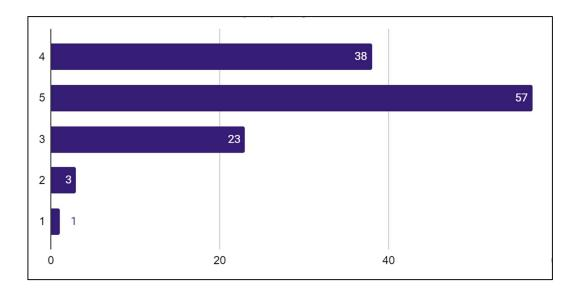
Options	Number of Responses
Excellent	64
Very Good	43
Good	11
Average	02
Poor	02
Total	122





Q.5. The teacher possesses deep knowledge of the subject taught and able to communicate properly.

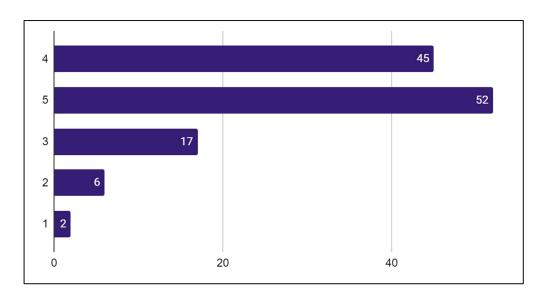
Options	Number of Responses
Excellent	57
Very Good	38
Good	23
Average	03
Poor	01
Total	122





Q.6. The syllabus was completely covered by the teacher in the class?

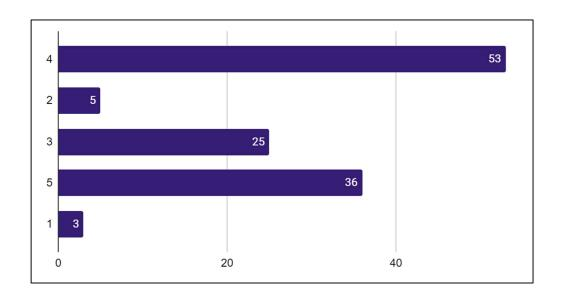
Options	Number of Responses
Excellent	52
Very Good	45
Good	17
Average	06
Poor	02
Total	12





Q.7. The lectures are properly organized for unit/section in syllabus?

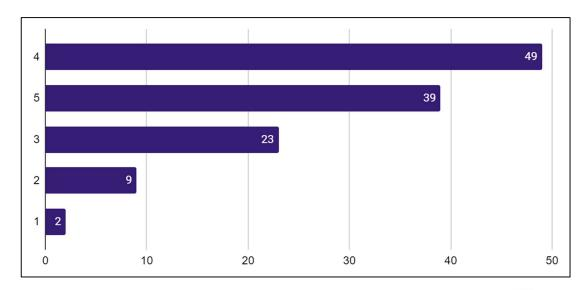
Options	Number of Responses
Excellent	36
Very Good	53
Good	25
Average	05
Poor	03
Total	122





Q.8. Teacher use ICT tools or modern teaching aids gazettes such as LCD projectors, online teaching platforms, web resources etc.?

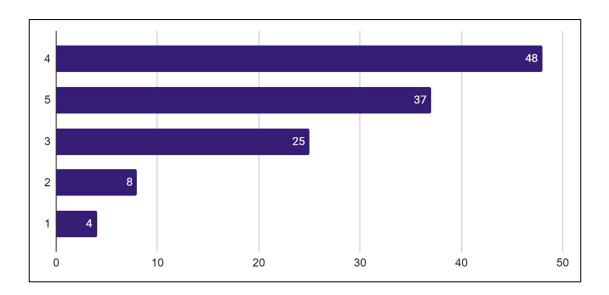
Options	Number of Responses
Excellent	39
Very Good	49
Good	23
Average	09
Poor	02
Total	122





Q.9. The teacher illustrates the concept through examples and applications.

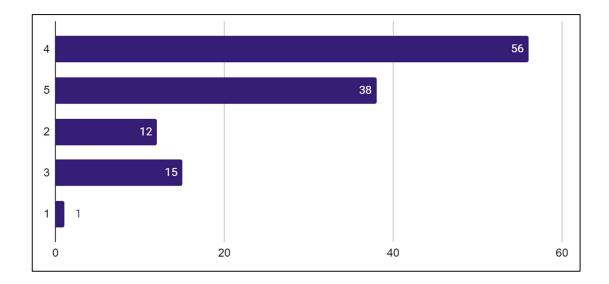
Options	Number of Responses
Excellent	37
Very Good	48
Good	25
Average	08
Poor	04
Total	122





Q.10. Students were encouraged to ask question, to make lectures interactive and lively?

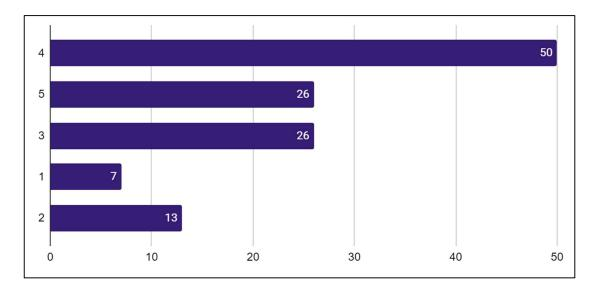
Options	Number of Responses
Excellent	38
Very Good	56
Good	15
Average	12
Poor	01
Total	122





Q.11. The laboratory experiments enhanced my understanding of the concepts and enabled me to relate theory to practice (Experimental learning).

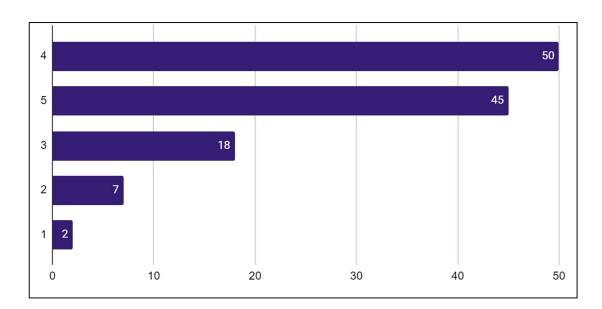
Options	Number of Responses
Excellent	26
Very Good	40
Good	23
Average	13
Poor	07
Total	122





Q.12. Fairness of the internal evaluation process by the teachers.

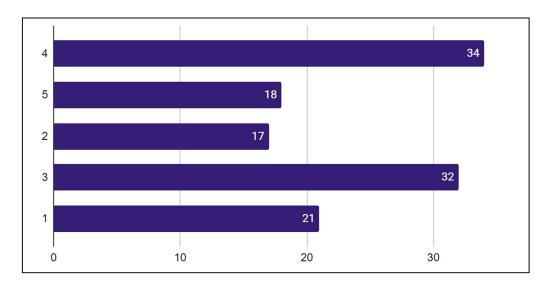
Options	Number of Responses
Excellent	45
Very Good	50
Good	18
Average	07
Poor	02
Total	122





Q.13. The institute take active interest in promoting internship /filed visits/Educational tour opportunities for the students.

Options	Number of Responses
Excellent	18
Very Good	34
Good	32
Average	17
Poor	21
Total	122





Q.14. Teacher is able to identify your weakness and help you to overcome them

Options	Number of Responses
Excellent	38
Very Good	44
Good	26
Average	10
Poor	02
Tota1	122

